# Pradhan Mantri Awas Yojana (PMAY-U)



Proposal for 10 projects with 6215 EWS Houses under Vertical-3 AHP
Proposal for 14 projects with 3007 validated Beneficiaries under Vertical 4 – BLC (N)
Proposal for 107 projects with 13838 validated Beneficiaries under Vertical 4 – BLC (E)
HFAPoA of 13 ULBs of 03 Districts.

Presented to 34<sup>th</sup> CSMC
Dated 30-05-2018



State Urban Development Agency (SUDA), Government of Uttar Pradesh

### **PROGRESS OF PMAY (U)**



Indicators	Current Status (No.)
■ Cities Approved	653 Nos
■ Total Application Received after De duplication	27,64,203
<ul> <li>Total Physical Validation completed in ULB's</li> <li>Total no of Applications physically Validated</li> <li>Demand Survey Completed .</li> <li>SECC 2011 data linkage</li> </ul>	538 ULBs 24,61,462 482 ULBs 28% average
<ul> <li>Cases accepted/rejected (including deduplication)</li> </ul>	14,84,260/9,77,202
■ Whether HFAPoA Submitted	69 cities
■ Whether AIP Submitted	No
■ Whether HFAPoA & AIP entered in MIS	Under Progress
■ SLTC/CLTC staffs approved vs. placed	SLTC/CLTC staff will be placed by next month.
■ Target of DUs in 2018-19	5,20,000 DUs
State Budgetary Provision for PMAY (U)	3000 Cr.



### **STATUS OF MANDATORY CONDITIONS**

Mandatory conditions	Current Status
Dispensing the need for separate Non Agricultural (NA) Permission	Complied
Prepare/amend their Master Plans earmarking land for Affordable Housing	Under Progress
Single-window, time bound clearance for layout approval and building permissions	Complied
Adopt the approach of deemed building permission and layout approval on the basis of pre-approved lay outs and building plans.	Complied
Amend or legislate existing rent laws on the lines of the Model Tenancy Act.	Under Progress
<ul> <li>Additional Floor Area Ratio (FAR)/Floor Space Index (FSI)/</li> <li>Transferable Development Rights (TDR) and relaxed density norms.</li> </ul>	Provision for Additional FAR / FSI done and TDR is under process

### **INTERFACE WITH MIS**



Indicators	Current Status (No.)
■Projects approved:	1209
■Projects entered (7A/B/C/D)	1204
■DUs approved under BLC	3,61,246
■Beneficiaries attached	2,94,935
■Houses geo-tagged	1,34,865
■Total fund transferred through DBT (Rs. Lakhs)	1 <i>5</i> ,880.50
■National Electronic Funds Transfer (NEFT)	-
■PFMS/ DBT	Rs 15,880.50 Lakhs released to 30055 beneficiaries through PFMS portal.
■Aadhar Payment Bridge (APB)	-

### **PROGRESS OF PROJECTS**



Verticals	Houses	Tendered	Work order	Grounded/In Progress				Completed	
	Approved		Issued	Foundation	Lintel	Roof	Total		
■ISSR	-	-	-	-	-	-	-	-	
■AHP	27,470	-	-	-	-	-	-	-	
■BLC (New)	2,91,524	-	-	131960	2663	242	134865	0	
■BLC (Enhancement)	69,772	-	-	-	-	-	-	-	
■Total	3,88,716	-	-	131960	2663	242	134865	-	
■CLSS	Till 26.04.2018, upfront subsidy of Rs 13422.96 Lakhs released to 6557 benificieries.								

Note: Provide the details of relevant projects

# PROJECT PROPOSAL BRIEF for Verified Beneficiaries



Verticals	ISSR	AHP	BLC (New)	BLC (E)	Remarks
■No. of Projects	-	10	14	107	
■No. of DUs		6215	3007	13838	
■Project Cost in Lakh		44,557.09	10,132.88	32,340.10	
■Central Share in Lakh		9,322.50	4,510.50	20,757.00	
■State Share in Lakh		6,215.00	3,007.00	11,458.63.	
■ULB/ IA Share in Lakh		17,057.92	-	-	
■Beneficiary Share in Lakh		11,961.66	2,615.38	124.47	

### **Amount in Lakh**

Verticals	Per Unit Cost	Central Share	State Share	ULB/ IA Share	Benf. Share	Completion Time
■ AHP Project	4.50	1.50	1.00	2.18	2.00	18-24 Months
■BLC N - Zone2 & Zone 3	3.36	1.50	1.00	-	0.86	15 Months
■BLC N - Zone3 (BCS) & Zone 4	3.80	1.50	1.00	-	1.30	15 Months

# PROJECT PROPOSAL BRIEF for EWS Houses under AHP Vertical



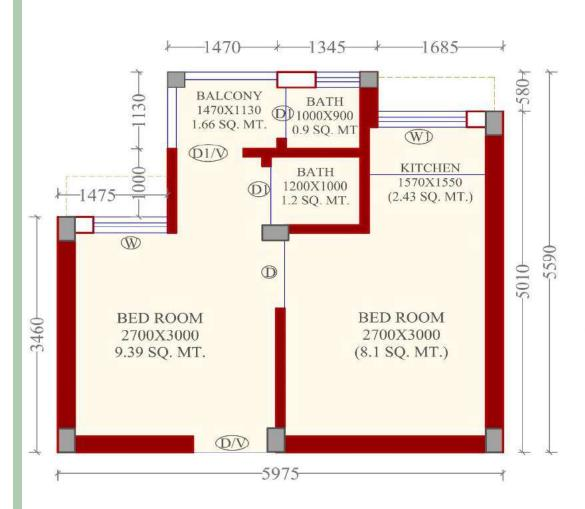
10 Projects in 6 Districts comprising 6215 EWS Dwelling Units under AHP was recommend for the approval by SLAC held on 21/05/2018, 22/05/2018 and 28.05.2018.

#	CITY	No. of Proj.	No. of EWS DUs	Implementing Agency/ Devlopment Area	Central Share	State Share	Impleme nting Agency Share	Benefici ary Share	TOTAL Project Cost
1	<u>LUCKNOW</u>	3	2551	Nagar Nigam and LDA	3826.50	2551.00	4123.89	5102.00	15603.39
2	KANPUR	2	968	M/s J.K. Cotton (KDA)	1452.00	968.00	3152.00	1936.00	7508.00
3	GHAZIABAD	2	1108	Ghaziabad Dev. Authority	1662.00	1108.00	7314.69	2182.76	12267.45
4	BAREILLY	1	480	M/s Dhanraj Builders (BDA)	720.00	480.00	0.00	528.00	1728.00
5	RAMPUR	1	500	M/s Dhanraj Builders (RDA)	750.00	500.00	0.00	999.95	2249.95
6	<u>VARANASI</u>	1	608	M/s Shri Sai Baba Infraproject Pvt. Ltd. (VDA)	912.00	608.00	2467.34	1212.96	5200.30
	TOTAL	10	6215		9322.50	6215.00	17057.92	11961.67	44557.09

Saleable Cost of EWS DU as approved by State Rs. 4.50 Lakhs

## Proposed EWS Dwelling Unit at Lucknow Under AHP





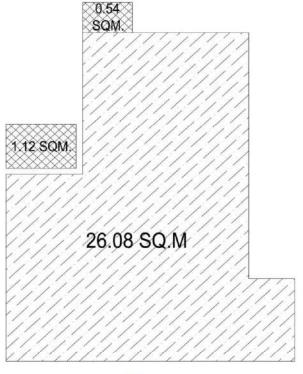


SN.	DESCRIPTION	L	В	H/D	A/V	UNIT
	EWS - 01 (G+3)	200		27.00	5.00 (1.50)	
1.	BUILT-UP AREA				575.26	SQ. MT.
2.	TOTAL FLOOR AREA (G+3)				2301.4	SQ. MT.
3.	GROUND FLOOR AREA				575.26	SQ. MT.
4.	IST FLOOR AREA				575.26	SQ. MT.
5.	2ND FLOOR AREA				575.26	SQ. MT.
6.	3RD FLOOR AREA				575.26	SQ. MT.
7.	MUMTY AREA				49.18	SQ. MT.
8.	CIRCULATION AREA OF ONE FLOOR				132.34	SQ. MT.
9.	SUPER AREA (1-UNIT)				38.35	SQ. MT.
10.	CARPET AREA OF UNIT				23.68	SQ. MT.
11.	LIVING ROOM	2.7	3.00		8.1	SQ. MT.
12.	BED ROOM				9.39	SQ. MT
13.	BATH	1.2	1.00		1.20	SQ. MT.
14.	WC	1.00	0.90		.9	SQ. MT.
15.	COOKING ALCOVE	1.57	1.55		2.43	SQ.MT.
	VER.	1.43	1.13		1.66	SQ. MT.
			TOTA	L	23.68	SQ. MT.

### Proposed EWS Dwelling Unit at Varanasi under AHP







			AS/PER RERA
S.NO.	CARPET AREA	AREA [ SQM. ]	AREA [ SQM. ]
1	LIVING/ DINING	11.47	11.47
2	BEDROOM 01	8.20	8.20
3	KITCHEN	3.56	3.56
4	TOILET 01	2.55	2.55
5	BALCONY 1	=	1.26
6	CUPBOARD		0.54
	TOTAL	25.78	27.58

	ARPET AREA AS/ P.M. A = 26.08 SQM.	.A.1 - 20 3Q/M.
S.NO.	CARPET AREA	AREA [ SQM. ]
1	BALCONY 1	1.12
2	CUPBOARD	0.54
	TOTAL	1.66

**UNIT PLAN** 

AREA DIAGRAM AS / P.M.A.Y.

#### **DES ARC**

ARCHITECTS, INTERIORS, PLANNING

UGSR - 1A, ANSAL PLAZA , SECTOR - I, VAISHALI, GZB PH: 0120 - 4253114 M : 0-9818711273 EMAIL- desarc14@gmail.com PROJECT:

PROPOSED AFFORDABLE HOUSING "SAI CITY" UNDER "P. M . A .Y", AT DASEPUR, VARANASI FOR M/S: SHREE SAI BABA INFRA PROJECTS PVT. LTD.

DRAWING TITLE

EWS CARPET AREA - 28.0 SQM.

DRAWING TYPE

UNIT PLAN

DRG. NO.

PMAY/UN/TY-01

### Proposed EWS Dwelling Unit at Kanpur Under AHP



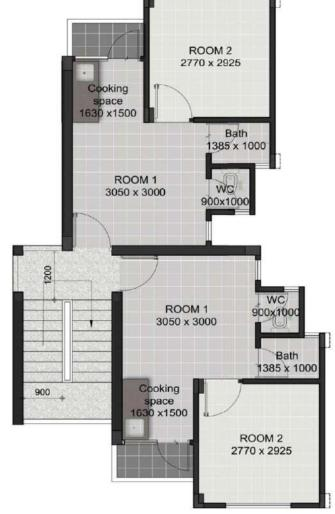
JKCM-II, 84/29, KALPI ROAD, KANPUR

PROPOSED AFFORDABLE HOUSING IN PARTNERSHIP UNDER PRADHAN MANTRI AWAS YOJANA, U.P.

Figure 5-4 Proposed typical floor Plan of EWS Block Type -1

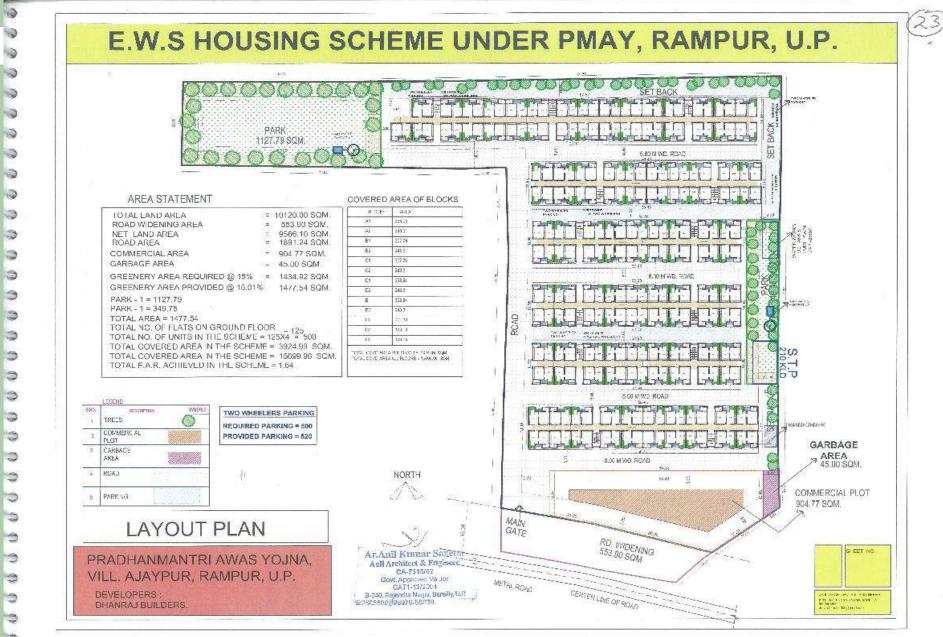
Figure 5-5 Proposed typical floor Plan of EWS Block Type -2





### Pproposed E.W.S. HDUs at Rampur under AHP





# PROJECT PROPOSAL BRIEF for Verified Beneficiaries under BLC(N)



Earth Quake Zone Classification	Proposed DUs under BLC (N)	Central Share (1.5L)	State Share (1L)	Beneficiary Share	Total Cost
Zone-III	2925	4387.50	2925.00	2508.11	9820.61
Zone-IV	9	13.50	9.00	11.77	34.27
Black Cotton Soil	73	109.50	73.00	95.50	278.00
Total	3007	4510.50	3007.00	2615.38	10132.88

Cost of DU in Zone II/Zone III - 3.36 Lakh & Cost of DU in BCS & Zone IV - 3.80 Lakh

# PROJECT PROPOSAL BRIEF for Verified Beneficiaries under BLC(E)



### **Amount in Lakh**

Earth Quake Zone Classification	Proposed DUs under BLC (E)	Central Share (1.5L)	State Share (upto 1L)	Beneficiary Share	Total Cost
Zone-III	5990	8985.00	5170.09	99.15	14254.24
Zone-IV	6511	9766.50	5027.59	25.32	14819.41
Black Cotton Soil	1337	2005.50	1260.94	0.00	3266.44
Total	13838	20757.00	11458.63	124.47	32340.10

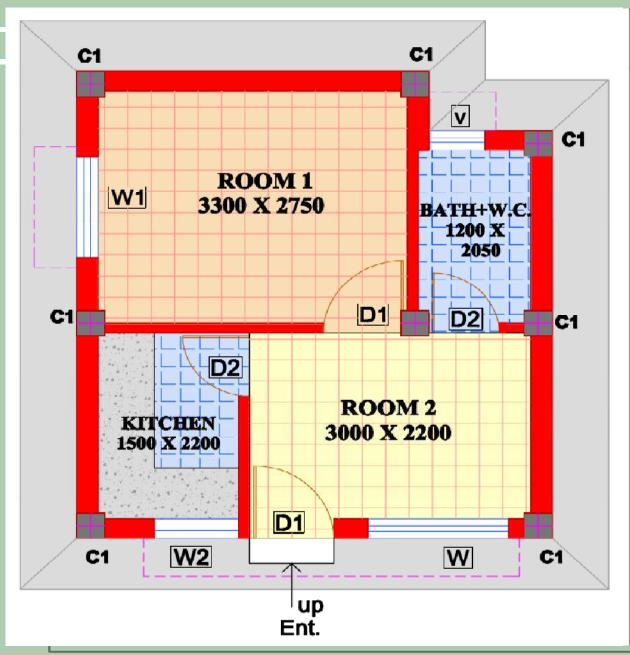


### **PROJECT PROPOSAL BRIEF**

Checklist	Status (Y/N)
■Layout plan(as per NBC norms) Attached	Yes, attached
■SLAC/SLSMC approval/Minutes submitted	SLAC approval on 25/05/2018 & 28/05/2018 and SLSMC approval on 29/05/2018
■Land title status (encumbrance free)	Yes for 16,845 Beneficiaries
■Beneficiary list (BLC) submitted	Yes
■No. of Beneficiaries with Aadhar ID	16,845 Nos
■No. of Beneficiaries with other Unique ID	
■No. of Aadhar seeded Bank accounts	1 <del>-</del>
■Status of physical & social infrastructure	Provisions will be made at ULB Level
Implementation plan/Completion period	15 Months
■Beneficiary consent sought	Yes

### Proposed DU Layout Plan & Room Sizes under BLC(N)





## **AREA STATEMENTS**

SL.	DESCRIPTION	LENGHT	WIDTH	AREA (SQ.M.)			
1.	ROOM1	3.30	2.75	9.075			
		0.90	0.115	0.104			
2	ROOM2	ROOM2 3.00 2.20		6.600			
		0.90	0.23	0.207			
3.	KITCHEN	1.50	2.20	3.300			
		0.75	0.115	0.086			
4,	BATH+W.C.	1.20	2.05	2.480			
		0.75	0.115	0.086			
	DEDUCTION OF	COLUMN	l	- 0.0392			
	C	21.77					
		27.110					

## Progress of houses in BKT, Lucknow under BLC(N) vertical




## Progress of houses in BKT, Lucknow under BLC(N) vertical



## Progress of houses under BLC(N) vertical



## Progress of houses under BLC(N) vertical



### Physical progress of houses in Gorakhpur NN under BLC(N) vertical



### Physical progress of houses in Lakhimpur Khiri under BLC(N) vertical



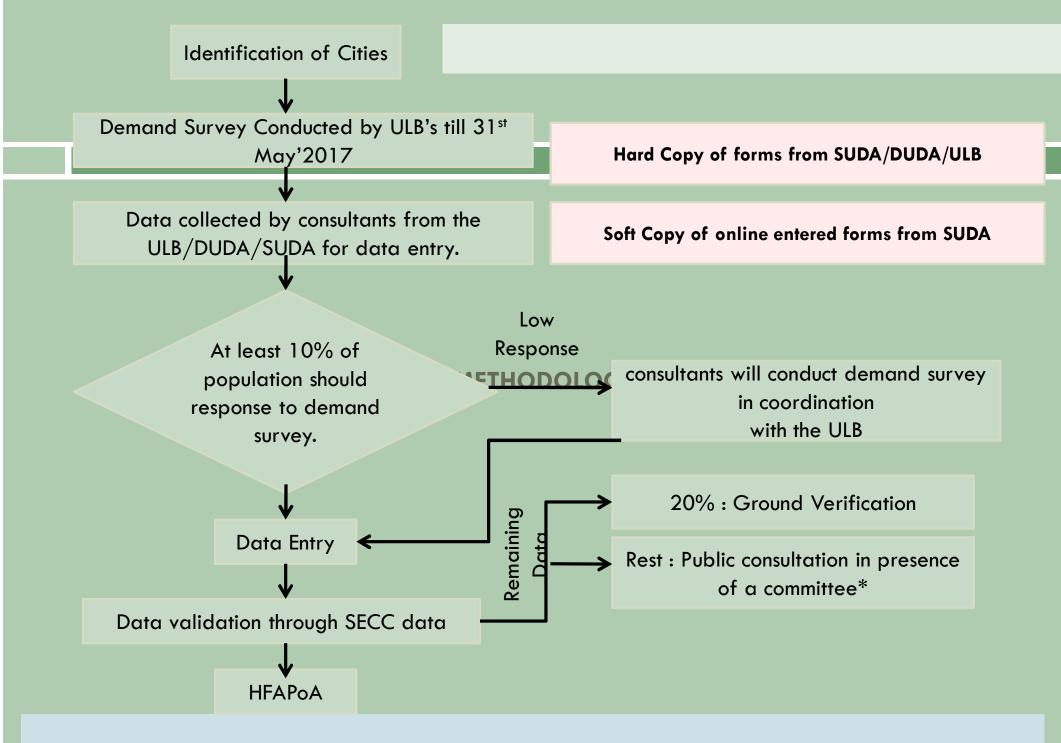




# Physical progress of houses in Maharajganj and Sant Kabir Nagar under BLC(N) vertical



Housing For All Plan of Action (HFAPoA)



\*Committee for Approval will be set up with the DUDA nodal officer, district magistrate and representatives from the ULBs

### APPLICATION STATUS OF 13 URBAN LOCAL BODIES

S. NO	DISTRICT	ULB Name						
		Satrikh Nagar Panchayat						
		Haidargarh Nagar Panchayat						
1	BARABANKI	Deva Nagar Panchayat						
		Fatehpur Nagar Panchayat						
		Tikaitnagar Nagar Panchayat						
		Gopiganj Nagar Palika Parishad						
		Suriyawan Nagar Panchayat						
2	BHADOHI (SANT BAYLDAS NACAB)	Gyanpur Nagar Panchayat						
2	(SANT RAVI DAS NAGAR)	Ghosia Bazar Nagar Panchayat						
		Nai Bazar Nagar Panchayat						
		Bhadohi Nagar Palika Parisad						
	SONBHADRA	Churuk Ghurma Nagar Panchayat						
3		Chopan Nagar Panchayat						

# PHYSICAL STATUS

S. NO	DISTRICT	ULB NAME	AREA(SQ.KM)	NO. OF WARDS	TOTAL HOUSEHOLD (CENSUS 2011)	URBAN POPULATION (CENSUS 2011)
		Satrikh Nagar Panchayat	4	11	1865	12107
		Haidargarh Nagar Panchayat	4.55	4.55 12		17200
1	BARABANKI	Deva Nagar Panchayat	4.3	12	2485	15662
		Fatehpur Nagar Panchayat	9	16	5617	35582
		Tikaitnagar Nagar Panchayat	4	10	1563	9456
		Gopiganj Nagar Palika Parisad	6	25	2906	19,058
		Suriyawan Nagar Panchayat	6.54	13	2610	18,843
2	BHADOHI (SANT RAVI	Gyanpur Nagar Panchayat	2.2	11	2024	12,808
	DAS NAGAR)	Ghosia Bazar Nagar Panchayat	5	13	2649	20,760
		Nai Bazar Nagar Panchayat	8	11	1967	13,408
		Bhadohi Nagar Palika Parisad	8	25	13274	94,620
3	SONBHADRA	Churuk Ghurma Nagar Panchayat	5	10	1193	6,568
	JONDHADKA	Chopan Nagar Panchayat	4.21	11	2648	14,302

## **APPLICATION STATUS**

S.NO	District	ULB Name			eived form	ms (till	Approved after validation					Rejection after	
			Online Suda	Offline	CSC Portal	Total	ISSR	CLSS	АНР	BLC (N)	BLC (E)	Total	Validation
		Satrikh Nagar Panchayat	51	49	34	134	0	4	13	33	13	63	126
		Haidargarh Nagar Panchayat	198	113	167	478	0	9	6	4	12	31	62
1	1 BARABANKI	Deva Nagar Panchayat	239	0	471	710	0	7	0	112	8	127	254
		Fatehpur Nagar Panchayat	509	0	303	812	0	144	1 <i>7</i>	88	21	270	540
		Tikaitnagar Nagar Panchayat	484	109	41	634	0	270	42	166	25	503	1006
		Gopiganj Nagar Palika Parisad	406	983	453	1842	0	71	540	140	137	888	809
		Suriyawan Nagar Panchayat	635	550	460	1645	0	91	164	726	<i>7</i> 1	1052	422
4	BHADOHI (SANT RAVI	Gyanpur Nagar Panchayat	461	357	369	1187	0	77	5	207	67	356	801
ľ	DAS NAGAR)	Ghosia Bazar Nagar Panchayat	367	377	1429	2173	0	38	83	377	173	671	1322
		Nayi Bazar Nagar Panchayat	65	506	144	715	0	96	96	366	20	578	89
		Bhadohi Nagar Palika Parisad	3672	845	5145	9662	0	350	447	966	480	2243	7237
7	SONBHADRA	Chopan Nagar Panchayat	766	509	456	1 <i>7</i> 31	0	298	136	284	130	848	552
Ĺ	JUNDIADKA	Churk Ghurma Nagar Panchayat	962	541	242	1745	0	204	106	631	101	1042	865
		TOTAL	8815	4939	9714	23468	0	1659	1655	4100	1258	8672	14085

## FINANCIAL SUMMARY

					Appro	oved afte	er valida	tion		Fin	Financial status		
S	NO	District	ULB Name		CLSS	АНР	BLC (N)	BLC (E)	Total	Central share (IN LAKH)	State share (IN LAKH)	Beneficiary share (IN LAKH)	
			Satrikh Nagar Panchayat	0	4	13	33	13	63	100.00	53.00	54.00	
	1 BARABANKI		Haidargarh Nagar Panchayat	0	9	6	4	12	31	57.00	16.00	15.00	
			Deva Nagar Panchayat	0	7	0	112	8	127	199.00	116.00	96.00	
		Fatehpur Nagar Panchayat	0	144	1 <i>7</i>	88	21	270	573.00	116.00	185.00		
			Tikaitnagar Nagar Panchayat	0	270	42	166	25	503	1329.00	221.00	227.00	
			Gopiganj Nagar Palika Parisad	0	<i>7</i> 1	540	140	1 <i>37</i>	888	1415.00	749.00	1262.00	
		DUADOU	Suriyawan Nagar Panchayat	0	91	164	726	71	1052	1684.00	926.00	1272.00	
	2	BHADOHI (SANT RAVI	Gyanpur Nagar Panchayat	0	77	5	207	67	356	625.00	246.00	279.00	
		DAS NAGAR)	Ghosia Bazar Nagar Panchayat	0	38	83	377	173	671	1051.00	547.00	656.00	
			Nai Bazar Nagar Panchayat	0	96	96	366	20	578	979.00	472.00	668.00	
			Bhadohi Nagar Palika Parisad	0	350	447	966	480	2243	3775.00	1653.00	2150.00	
	2 COMPUADDA		Churuk Ghurma Nagar Panchayat	0	298	136	284	130	848	1802.00	788.00	1032.00	
	3   SONBHADRA	Chopan Nagar Panchayat	0	204	106	631	101	1042	1621.00	485.00	641.00		
			TOTAL	0	1659	1655	4100	1258	8672	15210.00	6388.00	8537.00	

### FINANCIAL SUMMARY

### Vertical -wise Demand (13 Towns)

ISSR O (0%) **CLSS** 

1659 (19%)

AHP

1655 (19%)

Total Demand of Cities

**8672 HHs** 

**BLC E** 

1258 (20%)

**BLC N** 

4100 (46%)

Total projected Central Share: Rs. 15210.00 LAKH

Total State share: Rs. 6388.00 LAKH

Beneficiary share: Rs. 8537.00 LAKH

### **Tentative Road Map - 2022**



Year		Total in			
1 cai	BLC(N/E)	AHP	ISSR	CLSS	Lakh
2017-18	2.00	2.00	ó	1.00	5.00
2018-19	2.00	1.50	0.20	1.00	4.70
2019-20	0.50	1.00	ó	1.00	2.50
2020-21	ó	ó	ó	1.00	1.00
2021-22	ó	ó	ó	1.00	1.00
Total	4.50	4.50	0.20	5.00	14.20

### Note:-

ÉTarget of AHP component is related to Housing Department, Govt of UP.

ÉTarget of ISSR component depend on consent of tenable slum dwellers on the Govt. Land.

ÉTarget of CLSS component depends upon the loan sanctioning by banks / PLIs and for this component HUDCO and NHB.

### **BEST PRACTICE/ INNOVATION**



### Innovative technology Adopted

### Best practice to be shared

- 1. Systematic approach has been adopted for demand survey.
- 2. Development of dedicated portal for Demand generation: Total demand generated through this portal is 12,14,151 Nos.

### **Details of IEC initiatives**

- 1. Organization of workshops at State Level, District Level an ULB Level.
- 2. Organization of Awareness camps at community level for better participation.
- 3. Frequent Newspaper Advertisement regarding demand survey under PMAY (U) and its benefits.
- 4. Verification of beneficiary through Call center.

## RAY – AT A GLANCE

### Financial Status -

							(Amt in Cr.)	
project Approved	No of cities covered	Total Project Cost	ACA Committed	ACA released	Total fund released by SUDA (CS+SS)	Total Expenditure against fund released	UC sent to Gol	
18	16	576.99	279.22	170.61	266.50	203.37	109.31	

## **RAY – AT A GLANCE**

### Physical Status -

project Approved	DUs Sanctioned	DUs Type	DUs Completed	DUs in Progress	DU Occupied	DUs Unoccupied
18	8409	IN-SITU / Relocation	3999	251	3999	0

# Progress of ray - Pokhar Purva slum of Kanpur (Housing)



# Progress of ray - Jhansi (Housing)



# **Progress of BSUP-IHSDP**

### **Physical Progress**

S. No.	Scheme Name	Total Sanction Project	No. o	f DUs	Phy	ysical Progr	ess		Completion Certificate		
		. 10,000	Sanction DUs	After Surrender	DUs Complete d	DUs in Progress	DUs Allotted	Occupied		Sent to Gol	
1	2	3	4	5	6	7	8	9	10	11	
1	BSUP	69 / 67	68217	45599	42645	2954	40885	37785	6	6	
2	IHSDP	164 / 159	47399	37818	34511	3307	29198	26286	25	25	
	Total	233 / 226	115616	83417	77156	6261	70083	64071	31	31	

Financial Progress (Amt. in cr.)

S. No.	Scheme Name	Project Cost		Amoun	Amount of ACA		ACA to be refund	ACA refunded	Balance ACA to be	Total UC sent	Balance UC
No.		Sanction	After Surrender	Sanction	After Surrender	amount of ACA		retunded	refund	Sent	
1	2	3	4	5	6	7	8	9	10	11	12
1	BSUP	2353.80	1637.66	1149.04	798.03	876.31	78.28	78.28	0.00	736.83	61.20
2	IHSDP	1325.10	987.67	845.76	624.41	718.19	93.78	93.78	0.00	588.87	35.54
	Total	3678.90	2625.33	1994.80	1422.44	1594.50	172.06	172.06	0.00	1325.70	96.74

PROGRESS OF BSUP & IHSDP



ALLAHABAD





ALIGARH









